

## THE QUADRA APARTMENTS

A fantastic collection of new homes for sale through Shared Ownership







#### What is Shared Ownership?

Shared ownership is designed to help people who are unable to afford to buy a home outright, to step onto the property ladder. It is more affordable than buying outright because initially you purchase a share between 25% and 75%, and pay rent on the remaining share. In addition you only need to raise a deposit based on the share you are purchasing, rather than the full market value! Better still, you usually only need to raise a deposit of between 5% and 10% of the share value.

#### What about the share I don't own?

The share you don't own will be retained by B3. You will pay B3 rent on the unsold equity which is charged at 2.75%. This means that the more of the property you own, the less rent you pay.

#### Can I buy more shares in my property?

You can buy additional shares in your property at any time, up to and including 100% of the home – this is called staircasing. When you are ready to do this, speak to us and we will guide you through the process - not forgetting, the more of the property you own the less rent you pay!

1

#### Register your interest or Cheshunt Lakeside

will contact you and discuss the next steps

Eligibility and

### affordability Provide your Help to Buy

reference number and complete a free financial assessment

3

### Meet with our sales team

View the property or the plans with our team to decide which property is best for you

4

#### Reserve

Subject to eligibility you will be offered a property for reservation, you will pay a reservation fee to secure the property in your name

5

### Apply for mortgage and instruct solicitor

Instruct your solicitor and mortgage broker who will deal with your mortgage and conveyancing 6

#### Time to move in!

Once the property is built and your conveyancing is complete, we will handover your keys and welcome you into your new home

Under the new 'initial repair period' in your Shared Ownership lease you will also benefit from £500/year towards any repairs to your home for the first 10 years.

Discover more about the full process at b3athome.co.uk









1,725 new homes in a range of sizes and tenures, including affordable housing, to suit a mix of residents



New landscaped spaces and pocket parks, with excellent pedestrian and cycle routes to the Lee Valley Regional Park



Delivery of a new two-form entry primary and nursery school, meeting the needs of new and existing residents



Protection of the green belt – delivering housing growth to support the area's housing targets and saving up to 12 hectares of green belt land



Investment in transport links with a new road, bus route and upgrades to Cheshunt railway station, as well as new cycle and pedestrian routes



19,000 sq. metres of brand new, flexible commercial space for businesses, including start-ups, helping to boost the local economy by up to £16m













Cheshunt town centre is just an 11-minute walk away, with a Tesco superstore for all your everyday essentials. Several restaurants and cafés line Turners Hill and the High Street, as well as smaller convenience shops and food stores. You'll also find an M&S Foodhall just over 1 mile away by car. For food and drinks with friends, The Bulls Head is a traditional pub, while The Crocodile is a favourite with locals, serving real ales and fabulous Sunday roasts.

As well as the country park and other green spaces to enjoy, the Laura Trott Leisure Centre offers a gym, fitness classes, swimming pool, sports pitches, and badminton and squash courts.

Just 6 miles away the bustling and vibrant town of Hoddesdon offers an attractive High Street full of shops, cafes and restaurants.



Map not to scale





For those looking to be more energetic, there are plenty of sports and activities on offer. Acres of lakes are the setting for sailing, rowing and watersports including kayaking, paddleboarding and windsurfing. There is even white water rafting on the 2012 Olympic course. Other sports facilities include tennis courts and hockey pitches, the Lee Valley Athletics Centre and golf course, while a brand new ice centre with Olympic-sized rink is on the way.








# All within easy reach

Cheshunt Lakeside is conveniently located next to Cheshunt station, which offers both national rail and London Overground services.

Travel straight to the City with direct services to London Liverpool Street; head to Stratford for East London, the Queen Elizabeth Olympic Park and Westfield shopping centre; or change at Seven Sisters station for the Victoria line.

For travelling abroad, you can catch a train from Cheshunt to Stansted Airport, while the A10 is a few minutes' drive away, connecting you with North London and the M25.








### Development Layout

The Quadra Apartments have been designed around a central landscaped courtyard, a place to relax and meet friends. Further landscaped spaces can be found around the perimeter.

Undercroft parking is provided, with each apartment benefitting from an allocated space.

Shared Ownership

Affordable Housing



#### Siteplan is not to scale and is indicative only.

### Type A

1 BEDROOM APARTMENT - 52m<sup>2</sup> (559ft<sup>2</sup>)

PLOTS A1.05, A2.05, A3.05, A4.05, A5.04 SHOWN
PLOTS B1.04, B2.04, B3.04, B4.04, B5.04 MIRRORED



Denotes balcony on 2nd, 3rd, 4th & 5th floors

\*Please note on levels 2, 3, 4 & 5 front door is hung on opposite side

#### Living / Kitchen / Dining

5.64m x 4.82m	18′6″ x 15′9″
Bedroom	
3.50m x 3.41m	11'5" x 11'2"



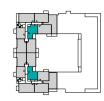
LEVEL 6



LEVEL 5



LEVEL 4



LEVEL 3



LEVEL 2



LEVEL 1



LEVEL 0

UC - Utility Cupboard WM - Washing Machine

### Type B

1 BEDROOM APARTMENT - 53.9 m<sup>2</sup> (580 ft<sup>2</sup>)

PLOT A1.06 SHOWN

PLOTS B1.03 MIRRORED



#### Living / Kitchen / Dining

6.65m x 3.75m	21'9" x 12'3"
Bedroom 4.26m x 3.36m	13′11″ x 11′0″



LEVEL 6



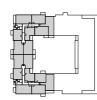
LEVEL 5



LEVEL 4



LEVEL 3



LEVEL 2



LEVEL 1



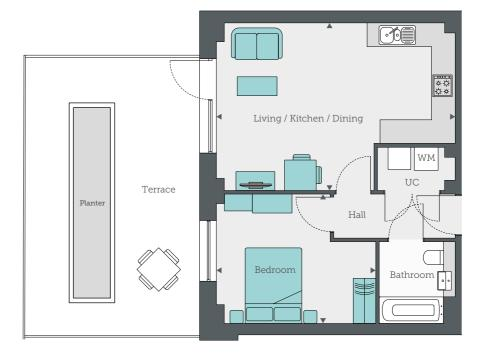
LEVEL 0

### Type C

1 BEDROOM APARTMENT - 50 m<sup>2</sup> (538 ft<sup>2</sup>)

PLOT A1.08 SHOWN

PLOTS B1.01 MIRRORED

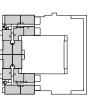


Living /	Kitchen /	Dining

0.30III X 4.44III	200 X 140
Bedroom 4.20m x 3.40m	13'9" x 11'1"



LEVEL 6



LEVEL 5



LEVEL 4



LEVEL 3



LEVEL 2



LEVEL 1



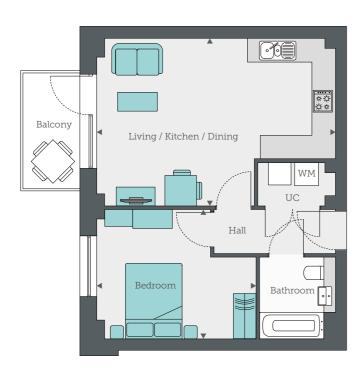
LEVEL 0

UC - Utility Cupboard WM - Washing Machine

### Type D

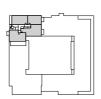
1 BEDROOM APARTMENT - 50 m<sup>2</sup> (538 ft<sup>2</sup>)

PLOTS A2.08, A3.08, A4.08, A5.07 SHOWN PLOTS B2.01, B3.01, B4.01, B5.01 MIRRORED



#### Living / Kitchen / Dining

6.30m x 4.44m	20'8" x 14'6"
<b>Bedroom</b> 4.20m x 3.40m	13′9″ x 11′1″



LEVEL 6



LEVEL 5



LEVEL 4



LEVEL 3



LEVEL 2



LEVEL 1

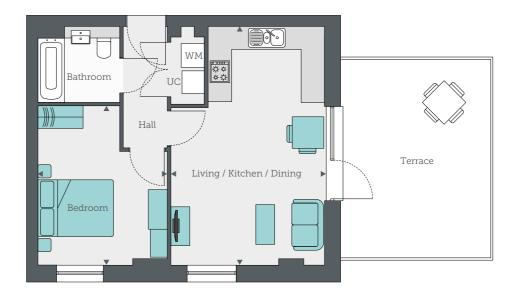


LEVEL 0

### Type E

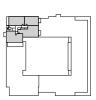
1 BEDROOM APARTMENT - 47.4 m<sup>2</sup> (510 ft<sup>2</sup>)

**PLOT A5.03** 

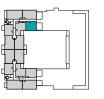


Living /	Kitchen /	uning

6.30m x 4.04m	20'8" x 13'3"
<b>Bedroom</b> 4.20m x 3.38m	13'9" x 11'1"



LEVEL 6



LEVEL 5



LEVEL 4



LEVEL 3



LEVEL 2



LEVEL 1



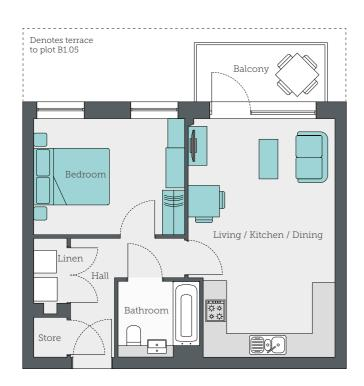
LEVEL 0

UC - Utility Cupboard WM - Washing Machine

### Type N1

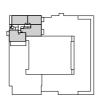
1 BEDROOM APARTMENT - 50.2 m<sup>2</sup> (540 ft<sup>2</sup>)

PLOTS B1.05, B2.05, B3.05, B4.05

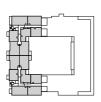


#### Living / Kitchen / Dining

6.30m x 3.88m	20'8" x 12'9"
<b>Bedroom</b> 4.00m x 3.06m	13'1" x 10'0"



LEVEL 6



LEVEL 5



LEVEL 4



LEVEL 3



LEVEL 2



LEVEL 1

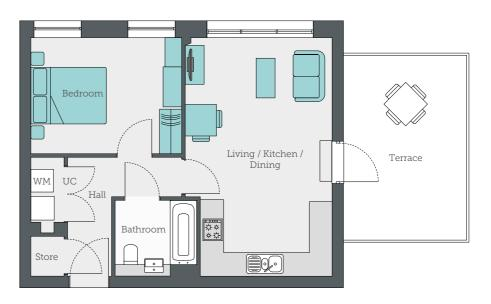


LEVEL 0

### Type N2

1 BEDROOM APARTMENT - 50.2 m<sup>2</sup> (540 ft<sup>2</sup>)

**PLOT B5.05** 



#### Living / Kitchen / Dining

6.30m x 3.88m	20'8" x 12'9"
<b>Bedroom</b> 4.00m x 3.06m	13'1" x 10'0"



LEVEL 6



LEVEL 5



LEVEL 4



LEVEL 3



LEVEL 2



LEVEL 1



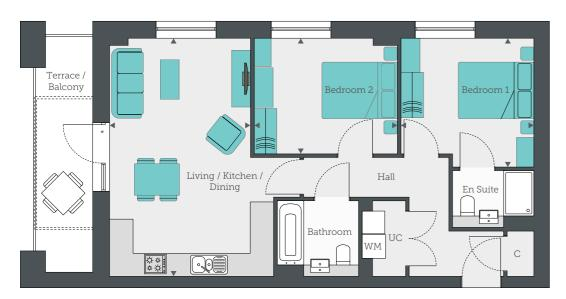
LEVEL 0

UC - Utility Cupboard WM - Washing Machine

### Type F

2 BEDROOM APARTMENT - 70.7m<sup>2</sup> (761ft<sup>2</sup>)

PLOTS AG.01, A1.01, A2.01, A3.01, A4.01, A5.01, A6.01 SHOWN PLOTS B1.08, B2.08, B3.08, B4.08, B5.07 MIRRORED



denotes balcony to plots B1.08, B2.08, B3.08, B4.08 and B5.07

\*Please note window/door configuration varies to plots B1.08, B2.08, B3.08, B4.08 and B5.07, please ask a member of the sales team for details

#### Living / Kitchen / Dining

6.30m x 4.34m	20'8" x 14'2"
<b>Bedroom 1</b> 3.51m x 3.41m	11′6″ x 11′2″
<b>Bedroom 2</b> 3.79m x 3.06m	12′5″ x 10′0″



LEVEL 6



LEVEL 5



LEVEL 4



LEVEL 3



LEVEL 2



LEVEL 1

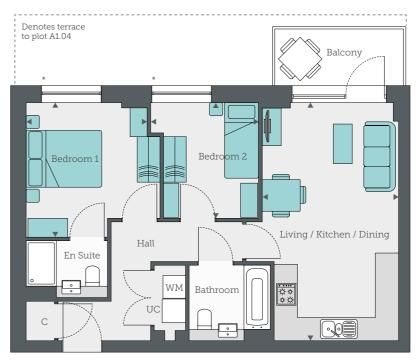


LEVEL 0

### Type G1

2 BEDROOM APARTMENT - 62.1m<sup>2</sup> (668ft<sup>2</sup>)

PLOTS A1.02, A2.02, A3.02, A4.02 SHOWN
PLOTS A1.04, A2.04, A3.04, A4.04, B1.07, B2.07, B3.07, B4.07 MIRRORED



\*Window size and position variations to all mirrored plots - please ask for details

#### Living / Kitchen / Dining

6.30m x 3.60m	20'8" x 11'9"
Bedroom 1	11'0" 10'0"
3.56m x 3.20m	11′8″ x 10′6″
Bedroom 2	
3.06m x 2.86m	10′1″ x 9′4″



LEVEL 6



LEVEL 5



LEVEL 4



LEVEL 3



LEVEL 2



LEVEL 1



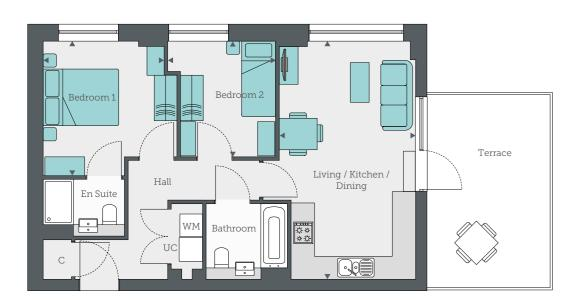
LEVEL 0

UC - Utility Cupboard WM - Washing Machine C - Cupboard

### Type G2

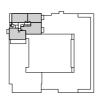
2 BEDROOM APARTMENT - 62.1m<sup>2</sup> (668ft<sup>2</sup>)

**PLOT A5.02** 



#### Living / Kitchen / Dining

6.30m x 3.60m	20′8″ x 11′9″
<b>Bedroom 1</b> 3.56m x 3.20m	11′8″ x 10′6″
Bedroom 2 3.06m x 2.86m	10′1″ x 9′4″



LEVEL 6



LEVEL 5



LEVEL 4



LEVEL 3



LEVEL 2



LEVEL 1

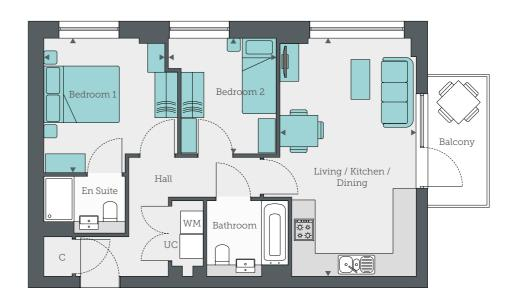


LEVEL 0

### Type G3

2 BEDROOM APARTMENT - 62.1m<sup>2</sup> (668ft<sup>2</sup>)

PLOT A6.02

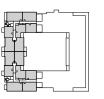


#### Living / Kitchen / Dining

6.30m x 3.60m	20'8" x 11'9"
Bedroom 1	11/0" 10/6"
3.56m x 3.20m	11′8″ x 10′6″
<b>Bedroom 2</b> 3.06m x 2.86m	10'1" x 9'4"



LEVEL 6



LEVEL 5



LEVEL 4



LEVEL 3



LEVEL 2



LEVEL 1



LEVEL 0

UC - Utility Cupboard WM - Washing Machine C - Cupboard

### Type G4

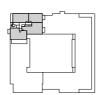
2 BEDROOM APARTMENT - 62.1m<sup>2</sup> (668ft<sup>2</sup>)

**PLOT B5.06** 



#### Living / Kitchen / Dining

6.30m x 3.60m	20′8″ x 11′9″
<b>Bedroom 1</b> 3.56m x 3.20m	11′8″ x 10′6″
Bedroom 2 3.06m x 2.86m	10′1″ x 9′4″



LEVEL 6



LEVEL 5



LEVEL 4



LEVEL 3



LEVEL 2



LEVEL 1




LEVEL 0

### Type H

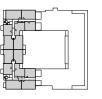
2 BEDROOM APARTMENT - 74.6 m<sup>2</sup> (803ft<sup>2</sup>)

PLOTS A1.03, A2.03, A3.03, A4.03





LEVEL 6



LEVEL 5



LEVEL 4



LEVEL 3



LEVEL 2



LEVEL 1



LEVEL 0

UC - Utility Cupboard WM - Washing Machine

All room dimensions are subject to a 5% tolerance and may vary from plot to plot.

Kitchen and bathroom layouts are indicative only. Furniture layouts are for illustrative purposes and are indicative only.

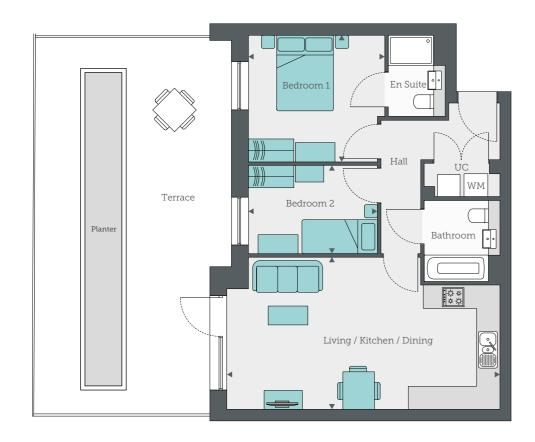
UC - Utility Cupboard WM - Washing Machine C - Cupboard

### Type I

#### 2 BEDROOM APARTMENT - 65.2 m<sup>2</sup> (702 ft<sup>2</sup>)


#### PLOT A1.07 SHOWN

#### PLOTS B1.02 MIRRORED



#### Living / Kitchen / Dining

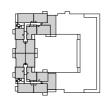
7.22m x 4.03m	23'8" x 13'2"
<b>Bedroom 1</b> 3.61m x 3.35m	11'10" × 10'11"
Bedroom 2 3.41m x 2.33m	11'2" x 7'7"



LEVEL 6



LEVEL 5



LEVEL 4



LEVEL 3



LEVEL 2



LEVEL 1

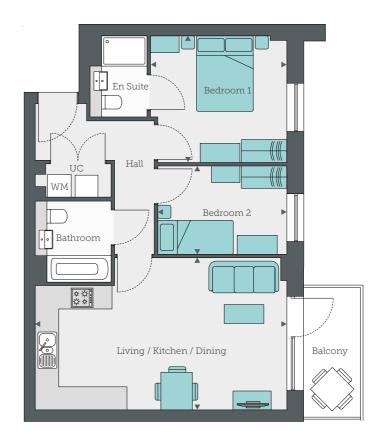


LEVEL 0

### Type J

2 BEDROOM APARTMENT - 63.3 m<sup>2</sup> (681ft<sup>2</sup>)

PLOTS A2.06, A3.06, A4.06, A5.05 SHOWN PLOTS B2.03, B3.03, B4.03, B5.03 MIRRORED



#### Living / Kitchen / Dining

6.65m x 4.03m	21'9" x 13'2"
<b>Bedroom 1</b> 3.61m x 3.35m	11'10" x 10'11"
<b>Bedroom 2</b> 3.41m x 2.33m	11'2" x 7'7"



LEVEL 6



LEVEL 5



LEVEL 4



LEVEL 3



LEVEL 2



LEVEL 1



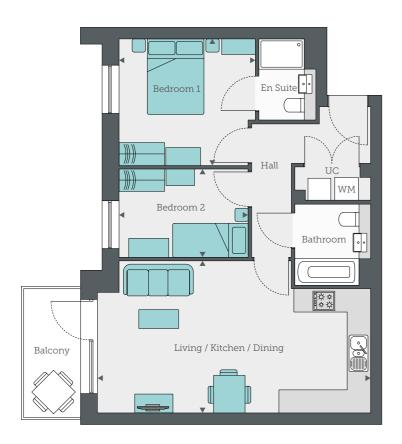
LEVEL 0

UC - Utility Cupboard WM - Washing Machine

### Type K

2 BEDROOM APARTMENT - 65.2 m<sup>2</sup> (702 ft<sup>2</sup>)

PLOTS A2.07, A3.07, A4.07, A5.06 SHOWN PLOTS B2.02, B3.02, B4.02, B5.02 MIRRORED



#### Living / Kitchen / Dining

7.22m x 4.03m	23'8" x 13'2"
<b>Bedroom 1</b> 3.61m x 3.35m	11′10″ x 10′11″
Bedroom 2 3.41m x 2.33m	11′2″ x 7′7″



LEVEL 6



LEVEL 5



LEVEL 4



LEVEL 3



LEVEL 2



LEVEL 1

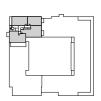


LEVEL 0

### Type O

2 BEDROOM APARTMENT - 74.8 m<sup>2</sup> (805ft<sup>2</sup>)





LEVEL 6



LEVEL 5



LEVEL 4



LEVEL 3



LEVEL 2



LEVEL 1



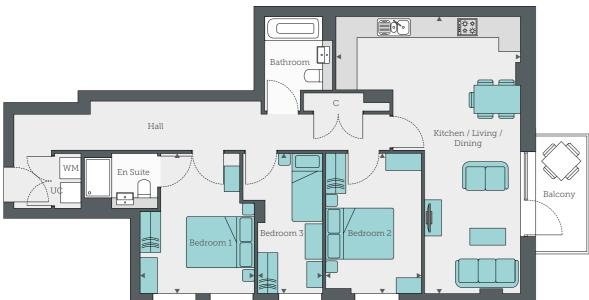
LEVEL 0

UC - Utility Cupboard WM - Washing Machine C - Cupboard

### Type L

3 BEDROOM APARTMENT - 92.6 m<sup>2</sup> (996 ft<sup>2</sup>)

**PLOT A6.03** 





#### Living / Kitchen / Dining

8.13m x 5.43m	26'8" x 17'9"
<b>Bedroom 1</b> 4.12m x 3.35m	13′6″ x 10′11″
<b>Bedroom 2</b> 4.12m x 2.82m	13′6″ x 9′3″
Bedroom 3 4.12m x 1.90m	13'6" x 6'2"

UC - Utility Cupboard WM - Washing Machine C - Cupboard

All room dimensions are subject to a 5% tolerance and may vary from plot to plot. Kitchen and bathroom layouts are indicative only. Furniture layouts are for illustrative purposes and are indicative only.





LEVEL 5

LEVEL 6



LEVEL 4



LEVEL 3



LEVEL 2



LEVEL 1

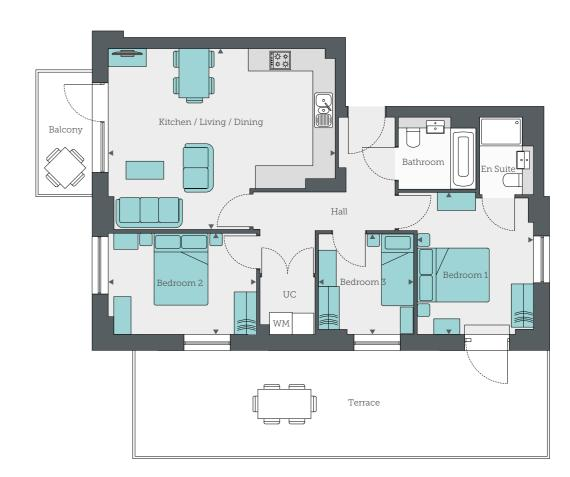


LEVEL 0

### Type M

3 BEDROOM APARTMENT - 83.2 m<sup>2</sup> (895 ft<sup>2</sup>)

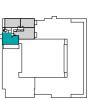
**PLOT A6.04** 



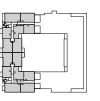
Living /	Kitchen /	Dining
6.30m x	5.03m	

6.30m x 5.03m	20'8" x 16'6"
<b>Bedroom 1</b> 3.79m x 3.22m	12′5″ x 10′6″
<b>Bedroom 2</b> 4.12m x 2.81m	13′6″ x 9′2″
<b>Bedroom 3</b> 2.79m x 2.65m	9′1″ x 8′8″

UC - Utility Cupboard WM - Washing Machine



LEVEL 6



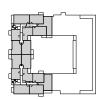
LEVEL 5



LEVEL 4



LEVEL 3



LEVEL 2



LEVEL 1



LEVEL 0





#### DESIGNER KITCHENS

- Fully fitted contemporary kitchen units
- Quartz composite stone worktop and upstand
- Integrated fridge freezer
- Integrated dishwasher
- Electric hob
- LED strip lights to base of wall units
- Stainless steel electric oven and integrated extractor hood
- Stainless steel sink and mixer tap
- LED Downlights

#### INTERNAL FINISH AND ELECTRICAL

- TV, Sky and FM points to living room
- TV point to master bedroom
- Telephone point to living room
- Bespoke wall mounted radiators
- Washing machine in utility cupboard
- White ladder internal flush doors with stylish chrome handles

- Walls finished in white emulsion and woodwork in satin white
- Smooth finished ceilings finished in white emulsion
- LED Downlights
- Mirrored wardrobe to master bedroom

#### BATHROOMS AND EN SUITES

- Stylish bathroom suite in white
- $\bullet$  Concealed to ilet cistern with soft close seat
- Thermostatically controlled shower mixer to bath with clear-glass shower screen
- Thermostatically controlled shower to en suite, chrome and clear-glass shower screen
- Full height tiling around bath and to shower cubicle, half height tiling to sanitaryware walls
- Ceramic floor tiles to bathrooms and en suites
- LED Downlights
- Mechanical extract ventilation
- Heated towel rail

### SECURITY, ENERGY EFFICIENCY AND HEATING

- Audio visual door entry system
- Aluminium double-glazed windows and doors
- Mains operated heat and smoke detectors with battery back up
- Mechanical extract ventilation with heat recovery
- Electric boiler with wet radiator system

#### COMMUNAL AREAS

- Allocated car parking
- Cycle storage
- Access to ground floor landscape gardens and a private podium garden

#### PEACE OF MIND

• 10-year LABC Warranty





# B3 at Home Our story

B3 at Home is a home ownership brand created by B3Living, a housing association based in Hertfordshire.

B3Living own and manage over 4,500 properties across Hertfordshire and Essex and have successfully offered affordable home ownership schemes for a number of years.

Over recent years, the property buying market has under gone some big changes, making it more and more challenging for people to be able to own their own home.

B3@Home was set up to provide thoughtfully designed homes in ideal locations for people wanting to get on the property ladder and who are struggling to own their own home through conventional methods.

Our homes are available through a shared ownership scheme and other similar schemes, making it possible for you to own your own home in a way which is flexible and affordable to you. We understand that the availability and quality of housing has a significant impact on people's lives, affecting choices of work and transport needs, as well as quality of life.

Our home ownership team work along side our sales agent Red Loft to provide the knowledge and expertise to help guide and advise you through the buying process and make sure that you find the right home for your needs and affordable for your budget.

b3athome.co.uk





t: 020 7539 3745

e: B3@redloft.co.uk

w: B3athome-cheshunt.co.uk

Scania House, 17 Amwell Street, Hoddesdon, Herts EN11 8TS

Disclaimer: Plans and illustrations used in this brochure are intended to be a general guide to the appearance of the development. However, from time to time, it is necessary for us to make architectural changes, therefore prospective purchasers should check the latest plans with our sales office. Due to our policy of continual improvement, we reserve the right to vary the specification as and when it may become necessary. Whilst all statements contained in this brochure are believed to be correct, they are not to be regarded as statements or representations of fact and neither the agents nor their clients guarantee their accuracy. All dimensions are subject to a 5% tolerance. The statements are not intended to form any part of an offer or a contract. 10/22. Designed and produced by kbamarketing.co.uk